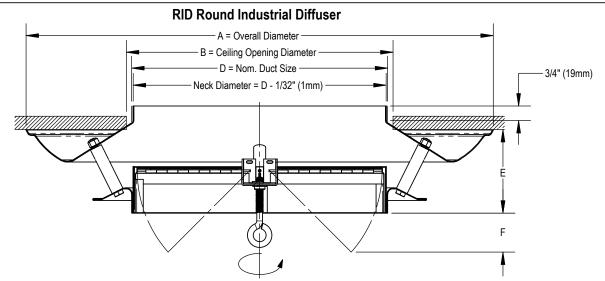
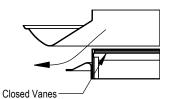


# **Submittal Sheet**



Adjustment Screw

Nom.	Α		В		D		E		F	
Size										
10	18 1/4"	(464mm)	10 1/2"	(267mm)	10"	(254mm)	4"	(102mm)	1 3/4"	(44mm)
12	22"	(559mm)		(318mm)		(305mm)	4"	(102mm)	2 1/2"	(64mm)
14	26"	(660mm)	14 1/2"	(368mm)	14"	(356mm)	4 1/2"	(114mm)	2 3/4"	(70mm)
16	29"	(737mm)	16 1/2"	(419mm)	16"	(406mm)	5 1/4"	(133mm)	3 1/2"	(89mm)
18	32 1/2"	(826mm)	18 1/2"	(470mm)	18"	(457mm)	5 1/2"	(140mm)	4 1/4"	(108mm)
20	36"	(914mm)	20 1/2"	(521mm)	20"	(508mm)	5 5/8"	(143mm)	4 3/4"	(121mm)
24	43 1/4"	(1099mm)	24 1/2"	(622mm)	24"	(610mm)	6 5/8"	(168mm)	4 1/2"	(114mm)
30	53 7/8"	(1368mm)	30 1/2"	(775mm)	30"	(762mm)	8 1/4"	(210mm)	5 1/2"	(140mm)
36	65 1/2"	(1664mm)	36 1/2"	(927mm)	36"	(914mm)	8 7/8"	(225mm)	7"	(178mm)



Horizontal Air Pattern

### MATERIAL:

• Heavy gauge steel

### NOTE:

- Radial vanes adjust air discharge pattern from horizontal to vertical
- Factory tolerance ±1/32" (1mm)

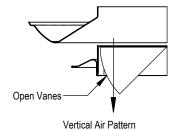
## FINISH:

Standard Finish:

□ B12 - Standard White

### Optional finishes available:

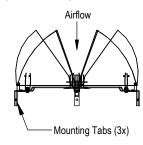
- Optional colors
- Custom colors
- See finishes brochure for additional information. Contact your PRICE representative for leadtimes and pricing.



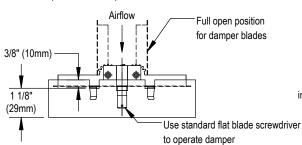
#### OPTIONS:

Dampers (shipped loose)

□ VCR7 - Steel radial opposed blade damper (sizes 10" to 36")



□ VCR8 - Steel full flow damper, duct mounted (sizes 10" to 14")





Scan for link to additional product information and installation instructions

ALL METRIC DIMENSIONS () ARE SOFT CONVERTED. IMPERIAL DIMENSIONS ARE CONVERTED TO METRIC AND ROUNDED TO THE NEAREST MILLIMETER

PROJECT:

RID
Round Industrial Diffuser

CUSTOMER:

SUBMITTAL DATE:

SPEC. SYMBOL:

2023-02-08